

Ministry of Defence

JSP 886 DEFENCE LOGISTIC SUPPORT CHAIN MANUAL

VOLUME 4 MATERIEL ACCOUNTING

PART 4 GOVERNMENT FURNISHED EQUIPMENT

VERSION RECORD					
Version Number	Version Date	Version Description			
1.0	02/09/09	Original			
1.1	11/11/09	Amendments to Chapter 1 Paragraphs 6 to 9			
1.2	16/02/10	Amendments to Chapter 3 Paragraph 6b			
1.3	23/08/11	Incorporate changes identified from the MJDI Ready review			
1.4	02/12/11	Clarification and Policy Change to 'Dispensation'			
1.5	12/01/12	Introduces Orphaned Assets at Chapter 3 Paragraph 33.			
1.6	08 Feb 13	Insertion of New MOD Logo – Front Page & Def Stan Update			
1.7	04 Feb 14	0 14 Various Changes to Policy Documents (Blue Text and Sidelined).			
		Changes to the Processes for GFE Recovery and Disposal.			

Contents

Contents	
Figures	3
CHAPTER 1: INTRODUCTION	4
BACKGROUND	
Government Furnished Equipment (GFE)	4
PURPOSE	5
OWNERSHIP AND POINTS OF CONTACT	6
LINKED PUBLICATIONS	6
SUPERSEDED PUBLICATIONS	6
ANNEX A TO CHAPTER 1: CATEGORIES OF GOVERNMENT FURNISHED EQUIPMENT	
Contract Work Item (CWI)	
Contract Support Item (CSI) Loans to Contractors for Non MOD Contracts	88 م
Loans to Contractors for MOD Contracts	
Contract Embodiment Item (CEI)	
Contract Work Arising (CWA)	
Special Jigs, Tooling and Test Equipment (JTTE)	10
CHAPTER 2: POLICY	
RESPONSIBILITIES Project PT	
Supplying PT	
Defence Internal Audit	
Defence Business Services (DBS)	13
Contractor	
CHAPTER 3: PROCESS	
REQUIREMENT FOR GFE	
GFE MANAGEMENT	
GFE Business Model	
Through Life Engineering Management	
Contracts	
AUTHORITY FOR MAKING GFE LOANS	17
CONSIDERATIONS	
Urgent Service Demands	
Self to Self and Contractor to Contractor	18
Request by Contractor for change of use of GFE	
Security	19
Special to Contents Containers	19
Potential Risks	
Potential opportunities IDENTIFICATION	-
REGISTRATION AND MONITORING	
Loan Register	
Monitoring	
Reconciliation	
Damaged, Scrapped or Lost Assets	
RETURN FROM LOAN	
ORPHANED ASSETS	23
ANNEX A TO CHAPTER 3: DE&S GOVERNMENT FURNISHED EQUIPMENT COMPLIANCE	
FRAMEWORK	24
ANNEX B TO CHAPTER 3: GFE BUSINESS MODEL	
ANNEX C TO CHAPTER 3: ACTION OF GFE LOSS RECOVERY	
Introduction	
Stage 1: Registration Stage 2: Ownership, Authorise Write-Off, Replacement	
Stage 3: Recovery, Update Loan & Loss Registers	
Stage 4: Reporting & Accounting	
ciago in reporting a recounting	

Introduction	35
Stage 1: DEFCON 694 Disposal Indicator Code Action	35
Stage 2: Contractor Investigation	
Stage 3: Orphaned Asset	35
Stage 4: IMOC STP-OpsMgr Disposal Declaration	36
CHAPTER 4: PROCEDURES	41
ISSUES OF GFE	41
CONTRACTOR MANAGEMENT OF GOVERNMENT FURNISHED EQUIPMENT	41
DEFENCE INTERNAL AUDIT - AUDIT REQUIREMENTS	41
VALIDATION OF ASSETS IN INDUSTRY PRIME DATA	
LOAN CHARGES	

Figures

Figure 1: Comparison of Government Furnished Equipment Categories.	5
Figure 2: Government Furnished Assets	5

CHAPTER 1: INTRODUCTION

BACKGROUND

1. In general MOD Contractors are expected to provide all materiel to allow them to complete any MOD contract. There are times where it is appropriate for the MOD to provide materiel, where they are not available from any other source. Examples are:

a. Materiel to allow Contractors to develop new capabilities or carry out post design services.

b. Materiel to allow Contractors to repair or modify the supplied items.

c. Materiel to allow Contractors to embody them into new build or repair equipments. This can include maintenance items.

d. Materiel supplied to Contractors to ensure standardisation.

e. Special Jigs, Tooling and Test Equipment (JTTE) to allow Contractors to manufacture or repair equipments.

Government Furnished Equipment (GFE)

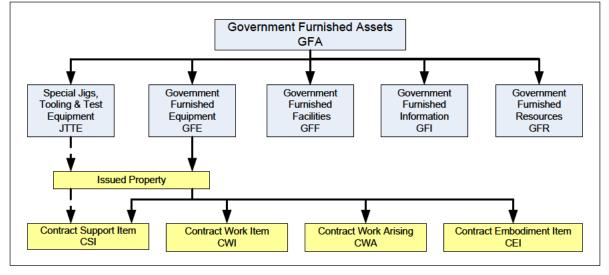
2. GFE is materiel provided to a contractor, under <u>DEFCON 611: Issued Property</u>, or a MOD Department operating as a Trading Fund for a particular purpose and specified period, with or without charge, which, unless embodied in another asset, are normally subject to physical return in the same condition as issued, with the exception of fair wear and tear. The materiel can be fixed, capital spare or consumable in nature and can either be embodied in other assets or remain in a singular state throughout the period of the contract. GFE includes JTTE, procured under the terms of <u>DEFCON 23: Special Jigs,</u> <u>Tooling And Test Equipment</u>, where title has subsequently passed to MOD and the JTTE is treated as Issued Property under the terms of DEFCON 611.

3. There are various types of GFE category for issued property in existence. A revised and simplified GFE category structure has been developed. The new structure has been adopted for a revised Contract Statistics Input Form (DEFFORM 57). The previous GFE category definitions, loan categories and scheme titles are shown cross-referred to the revised rationalised terms at Figure 1. For further detail refer to <u>DEFSTAN 05-99</u>: <u>Managing Government Furnished Equipment in Industry</u>. It is emphasised that retrospective action to change loan records is not required and it is also recognised that changes to supply systems are a long-term objective.

Figure 1: Comparison of Government Furnished Equipment Categories.					
CATEGORIES	DESCRIPTION	SUPERSEDED	SUPERSEDED SCHEME TITLES		
	Item or equipment being worked on	Contract Loan	Contract Loan		
Contract Work	Item or sub assembly removed normally from the CWI	Contract Loan Arising	Contract Loan Arising		
Contract Support Item (CSI)	Item provided to support work on the CWI	Ordinary Loan / (Repayment) (Prepayment) (Replacement)	Special Jigs Tooling and Test Equipment (JTTE) Portable Specialised Support Equipment Jigs for ship weapon systems (PROFILE 77 Ordinary Loan		
Contract Embodiment Item (CEI)	Item or sub assembly embodied in the CWI or new build	nbly			
Detailed information on each category of GFE and JTTE can be found at <u>Annex A</u> .					

4 GFE is a sub category of Government Furnished Assets (GFA) see Figure 2. An overview on the management of GFA is given at the Commercial Toolkit site hosted on the Acquisition Operating Framework (AOF).

Figure 2: Government Furnished Assets



Materiel issued on loan to other external authorities such as Other Government 5. Departments (OGD), Local Authorities and Other Nations are to be dealt with as GFE.

PURPOSE

This Part states the Policy, Processes and Procedures with the issue of and 6. management of MOD owned materiel to MOD Contractors. It aims to link the related Defence Conditions and Standards to ensure the robust management of GFE. Additionally, it provides controls to monitor and detect/prevent theft, fraud, negligence and breaches of security as well as providing data that can be used as management information on which decisions for improvements in efficiency and effectiveness can be based.

OWNERSHIP AND POINTS OF CONTACT

7. Formulation of MA policy for GFE is vested in the Section Leader Supply Chain Management – Supply Policy (DES IMOC SCM-SCO-SupPol-SL) and is subject to Ratification by the Supply User Group (SUG)

a. Enquiries concerning this instruction should be addressed to:

DES IMOC SCM-SCO Materiel Accounting 2 Cedar 1a #3139, MOD Abbey Wood, Bristol BS34 8JH Tel: Mil: 9679 81442 Civ: 030679 81442 E-Mail: <u>DES IMOC SCM-SCO-MatAcctg2</u>

b. Enquiries regarding accessibility are to be addressed to:

ACDS LOGOPS-Def Log Pol-JSP886 Tel: Mil: 9679 80953 Civ: 030 679 80953 Email: ACDS LOGOPS-Def LOG Pol-JSP886

LINKED PUBLICATIONS

- 8. The following publications are linked to this instruction:
 - a. JSP 368: MOD Guide to Repayment.
 - b. JSP 462: Financial Management Policy Manual.
 - c. JSP 472: Financial Accounting and Reporting Manual.
 - d. JSP 886 Volume 2 Part 4: NATO Codification in the United Kingdom.
 - e. JSP 886 Volume 4 Part 6: Losses.
 - f. <u>DEFCON 23: Special Jigs, Tooling And Test Equipment.</u>
 - g. DEFCON 601: Redundant Materiel.
 - h. DEFCON 611: Issued Property.
 - i. DEFCON 694: Accounting for Property of the Authority.
 - j. DEFSTAN 05-99: Managing Government Furnished Equipment in Industry.
 - k. <u>Acquisition Operating Framework (AOF)</u>. Commercial Toolkit.

SUPERSEDED PUBLICATIONS

9. The following publications are superseded by this instruction:

a. JSP 886 Volume 2 Part 105: Chapter 9: Loan and Stores at Contractors Works (Partially cancelled).

b. JSP 886 Volume 4 Part 206: Loans of Army Materiel (Partially cancelled).

c. JSP 886 Volume 4 Part 312: Provision and Supply of RAF Equipment on Embodiment Loan to Contractors (Cancelled).

d. JSP 886 Volume 4 Part 313: Provision and Supply of RAF Equipment on Ordinary Loan to Contractors (Cancelled).

ANNEX A TO CHAPTER 1: CATEGORIES OF GOVERNMENT FURNISHED EQUIPMENT

Contract Work Item (CWI)

1. This describes materiel being worked on in accordance with a MOD contract. It is materiel temporarily issued to a contractor, without charge and for a specified period, typically for the purpose of undergoing repair, refurbishment, maintenance, servicing, modification, enhancement or conversion, or for the purposes of undergoing inspection or packing, and which is subject to physical return in a specified condition. CWI was formerly referred to as a Contract Loan Item.

2. A record is to be created on the appropriate Logistic Information System (LogIS) or Manual System detailing the contractor, the quantity issued for repair, the quantity returned, the quantity outstanding and quantity written off as Beyond Repair¹ (BR), see Chapter 4 Paragraph 1.

3. The Base Inventory Systems BIS (CRISP, SS3 and SCCS) have specific processes for the management of the issue and return of CWI to Contractors. Guidance on these procedures is available from Project Team (PT) Supply Chain Managers (SCM) and are also contained in the User documentation of the Supply Systems.

Contract Support Item (CSI)

4. This describes materiel, capital spare, provided to support work on a CWI in accordance with a MOD contract. It is materiel provided to a contractor for a particular purpose and specified period, with or without charge, which is subject to return in the same condition as issued, excepting fair wear and tear, or is replaced with an identical item as new. CSI Loan transactions issued without charge must be discouraged as far as possible and normally restricted to Accounting Class 'P' (Permanent) items only. In exceptional circumstances where Accounting Class 'L' or Accounting Class 'C' items are not available on the open market, or there is a sound business case for doing so, then these items may be loaned without charge. Full details covering the business case and "value for money" for loaning Accounting Class 'L' and 'C' items should be held in the Loan File. Additionally:

a. Consumable and Stock-in-Trade items (ie tools of the trade and items that are commonplace or generally available on the open market) are not to be supplied on loan. These items must be treated as a Sale on Repayment Terms provided excess or surplus stock exists.

b. Items, irrespective of value, which are unlikely to be returned in a serviceable condition, must not be supplied on CSI Loan terms.

c. Loans in connection with Low Value Purchase Orders and Government Procurement Card purchases are not to be arranged.

5. CSI Loan transactions issued with charge can be summarised under the following headings. Loan Charges must be calculated and applied in accordance with JSP368: The MOD Guide to Repayment.

a. **Prepayment.** Refers to a loan of materiel, which is subject to a hire or rental charge which is payable in advance. A deposit may also be required.

¹ Only applicable to Base Inventory Systems managed Loans. JSP886 Volume 4 Part 4: GFE

Version 1.7 dated 04 Feb 14

b. **Repayment.** Refers to a loan of materiel, which is subject to a hire or rental charge payable in arrears. A deposit may be required before materiel is supplied. The period of loan will be specified, at the end of which the item must be returned in an unchanged condition except for fair wear and tear.

c. **Replacement.** Refers to a loan of materiel to a contractor for use other than on MOD contracts for which a charge is to be made either at stated intervals or when it is returned. The contractor undertakes to replace the loaned asset with an identical item from new production.

Loans to Contractors for Non MOD Contracts

6. Loans to contractors in support of Non MOD contracts are to be made on CSI Repayment or Replacement Loan terms. These include:

a. Repayment Loan

(1) Loans of special test equipment, JTTE etc to allow the Contractor to manufacture for other customers.

b. Replacement Loan

(1) Loans of materiel manufactured completely or in part by the Contractor to permit demonstration of the equipment to prospective customers.

(2) Loans of finished materiel which allow the Contractor to meet obligations to another customer and which will be replaced from new production.

Loans to Contractors for MOD Contracts

7. Loans to MOD contractors where the equipment to be supplied on loan is not specifically detailed in the contract should be made on CSI Repayment terms.

Contract Embodiment Item (CEI)

8. This describes materiel to be embodied in a CWI or new build in accordance with a MOD contract. It is materiel provided to a contractor, without charge, for incorporation into an asset under manufacture, production, construction, repair, refurbishment, maintenance, servicing, modification, enhancement or conversion. A common feature of which is the contractors' direct custodial responsibility of the items prior to issue. Issues for CEI are only to be made in accordance with the scales laid down by the Project PT and detailed in the contract for the major item involved. Issues above the scales laid down should be on Repayment terms.

Contract Work Arising (CWA)

9. This describes materiel removed from a CWI in accordance with a MOD contract. It is materiel, which is removed (often as a result of cannibalisation or salvage action) from an existing item (which may then be identified for disposal) for incorporation into another item, or for retention as a fixed asset or stock item. Once removed, if the item is not to be disposed of, it is brought on charge either, as a CWI pending work completion, issued as a CEI for embodiment, or retained as a CEI for future use. CWAs include items removed from items of materiel by a primary repair contractor for onward transfer to subcontractors.

Special Jigs, Tooling and Test Equipment (JTTE)

10. The Contractor should normally provide all tooling; generically known as Jigs, Tooling and Test Equipment (JTTE); required for the manufacture or repair of MOD equipment. If there is special JTTE that is only applicable to the MOD contract the Contractor can make a written application to the MOD for this specific JTTE to be met as a direct charge to the contract, providing the Contract Price has yet to be agreed.

11. If the Project PT accepts the application for the JTTE, the manufacture of the JTTE should be covered under DEFCON 23. It is normal for the ownership of the JTTE to remain with the contractor until acceptance of the first deliverable from the contract, however see DEFCON 23 for other conditions, at which time ownership passes to MOD. The JTTE is then accounted for as GFE Issued Property - Contract Support Item (CSI) in accordance with DEFCON 611. Pending the transfer to the Public Stores Account and being managed as GFE the Contractor under the terms of DEFCON 23 is to maintain a register of JTTE procured or manufactured.

CHAPTER 2: POLICY

1. It is MOD policy that:

- a. All issues of GFE must be authorised and subject to contract cover.
- b. GFE remains the property of MOD and must only be issued on loan.

c. GFE commitments should be kept to a minimum and restricted to materiel not available from any other source, and should be limited to those which are strictly necessary for performance of the contract by the contractor.

d. All items of GFE are to be robustly accounted for in accordance with the principles and requirements of Materiel Accounting (MA) and Financial Accounting (FA) for Government Furnished Equipment (GFE), and there must be a visible Audit Trail.

e. MOD contractors and MOD Departments with Trading Fund status are to maintain a Public Store Account (PSA) in accordance with <u>DEFSTAN 05-99</u>.

f. The rules on managing and accounting for such assets are to be applied rigorously and be compliant with the requirements of Resource Accounting and Budgeting (RAB), and policies on financial regularity and propriety. It is important that the information flow between MOD and its contractors with regard to GFE is accurate and complete.

g. Each PT will have a dedicated focal point for GFE management.

h. GFE may only be scrapped with both the prior authority of MOD and by use of a MOD Form 650A.

i. Issue documentation and the contract must contain sufficient data to enable the contractor to meet the data reporting requirements of <u>DEFCON 694</u>.

2. Where full compliance with the policy is not possible or not considered practicable a request for dispensation may be submitted to DES IMOC SCM-SCO-MatAcctg2 for consideration.

RESPONSIBILITIES

Project PT

3. The Project PT is the PT running the project and the owner of the contract. The process of managing GFE, ensuring that only appropriate, equipment is issued and that management is controlled and appropriate, is their responsibility. They are ultimately responsible for the equipment and therefore its loan to an external organisation even though it may delegate this to organisations such as FLCs or it may be tasked to arrange a loan by the MOD as part of an MOU. They have overall administrative responsibility of liaising with the contractor and other associated PTs to ensure that the required quantity of GFE is issued and/or returned at the agreed timescales.

- 4. Additionally they are responsible for:
 - a. Determining whether the requirement for GFE is justifiable.

b. Agreeing and setting up an Internal Business Agreement (IBA) with the Supplier PT for the loan of an item.

c. Planning and approving the GFE requirement, assessing the risk and opportunities and recording them in the appropriate section of the Through Life Management Plan (TLMP).

d. Considering and approving any changes to quantity or time period.

e. Keeping finance staff informed of planned and actual changes to GFE, so that the financial implications can be fully addressed.

f. Ensuring that the contractor maintains a Public Store Account (PSA) in accordance with DEFSTAN 05-99.

g. Ensuring wherever possible, that new equipment provided as GFE, is specified and tested as working with other, associated existing equipment, in addition to meeting a paper specification.

h. Continuously updating the PT loan register to ensure that assets are being accounted for correctly.

i. Considering Health and Safety issues associated with the GFE and notifying the contractor.

j. Review AAC audit reports and where a Limited or No Assurance classification has been awarded take action with their contractor to resolve the shortcomings and ensure that contract conditions are being met.

k. If requested will notify the contractor of the value of the GFE or, where not available or if commercially sensitive provide an indicative value.

I. Resolving discrepancy reports.

m. Providing disposal instructions expeditiously upon the contractors' request.

n. For GFE issue as CWI, CEI and CWA, accounting of the issued GFE and actioning GFE losses accepted as contractor liability, calculating loan charges and monitoring recovery of these charges for repayment, prepayment, replacement and overdue loans.

o. PT Commercial Officers are responsible for ensuring that all GFE required is specified in the contract (including associated responsibilities such as damage, modification and repair), appropriate elements are in the Invitation to Tender (ITT) action and that the appropriate contract conditions are issued and agreed by the contractor.

Supplying PT

5. The Supplier PT, which may or may not be the same as the Project PT, as Single Item Owner (SIO) is responsible for:

a. Determining availability of items from stock and for ensuring that correct issuing procedures are followed in accordance with these instructions.

b. Advising the Project PT of any problems with supplying the GFE.

c. For GFE issued as CSI, accounting of the issued GFE and actioning GFE losses accepted as contractor liability, calculating loan charges and monitoring recovery of these charges for repayment, prepayment, replacement and overdue loans.

Defence Internal Audit

6. DIA is the MOD's principle Internal Audit body, and in respect of GFE is responsible for:

a. Providing an assurance opinion that GFE supplied to contractors is properly managed and physically accounted for by contractors and the appropriate PT.

b. Maintaining a programme of contractor audits. DEFSTAN 05-99 mandates that the contractor is responsible for carrying out a 100% physical stocktake annually. The DIA within their contractor audit programme will only undertake a sample physical check to meet an acceptable confidence level.

c. As a result of their audit inspections, communicate the findings to the respective PTs. Where Limited or No Assurance classifications are given, and where the nature of the shortcoming is such that a 100% physical check of the GFE is required coordinate the PTs inspections in order to minimise the impact on the contractors' resources.

Defence Business Services (DBS)

7. The DBS is responsible for the delivery of corporate services in MOD. In respect of GFE:

a. DBS Finance ADMT – Assets in Industry is responsible for:

(1) The collection and provision of GFE data from contractors under <u>DEFCON</u> <u>694</u> for inclusion in the DRAc on behalf of the asset owners. Centrally managing the data on the DE&S GFE management information system, including the valuation and attribution of ownership, and the distribution to PTs.

(2) The initial processing of GFE losses reported by contractors or discovered during audit and advising the appropriate PTs. Providing authorisation to the contractor to adjust the Public Store Account (PSA) to reflect the discrepancies.

(3) The preparation of an annual NAO audit pack to support the Defence Resource Account (DRAc), to demonstrate that RAB compliant recording and reporting of MOD assets held in industry are maintained.

b. DBS Finance Invoicing & Revenue is responsible for:

(1) The recovery of monies from contractors for loss of materiel and recovery of charges for overdue loans.

Contractor

8. The contractor is responsible for managing and recording GFE transactions and holdings within a PSA in accordance with the requirements for the management of GFE as set out in <u>DEFSTAN 05-99</u> including the timely submission of stocktaking certificates, reports and returns.

9. Where full compliance with DEFSTAN 05-99 is not possible or not considered practicable, the contractor may submit a request for dispensation² through the DBS Finance ADMT – Assets in Industry team to DES IMOC SCM-SCO-MatAcctg2 for consideration. ACTO, Attractive and Security Classified items will not normally be included in any dispensation. Such dispensations will be for a specific period and a further application will have to be submitted for a continuation or revised proposal.

² Where the request for dispensation is seeking a change to the submission date for the AAC32 Stocktake Certificate, then this can be agreed and managed locally by DBS Finance ADMT ACCInd1 providing the amended return date falls within the current MOD financial year.

CHAPTER 3: PROCESS

REQUIREMENT FOR GFE

1. The Project PT is to agree the GFE requirement with the Contractor and determine the action that they will take if the required GFE cannot be supplied by the MOD. Prior to agreeing the loan of items with the Contractor, the Project PT is to establish agreement with the Supplier PT for the loan of the items to meet the GFE requirement. The GFE requirement is to be written into the contract. Typical requirements are:

a. **Development.** The loan of an equipment for a specified period to allow development or testing of equipment. MOD and Contractor are to agree who is responsible for operating and maintaining the equipment.

b. **Reference Equipment.** The supply of Reference Equipments to the Design Authority or other agreed design organisations is to be treated as GFE under loan category CSI. Where the contractor is holding Reference Equipment to meet the requirements of providing Continuous Design Services or Post Design Services, then the Reference Equipment is to be recorded under loan category CSI on the PSA. In the event that a component of the Reference Equipment becomes defective and a replacement component is supplied by MOD for embodiment then on receipt the item should be recorded as CEI with the Loan Category being updated to CSI upon embodiment within the Reference Equipment; the defective component is to be treated initially as a CWA. Recording the individual component as a CSI upon embodiment is only required where the contractor is recording the individual components of the Reference Equipment on the PSA.

c. New Build.

- (1) **JTTE.** To be treated as a CSI.
- (2) **Embodiment Items.** To be treated as a Contract Embodiment Item (CEI).

d. Repair.

(1) **Work Items.** Items that the MOD has contracted to be repaired or modified. To be treated as a Contract Work Item (CWI).

(2) **JTTE.** To be treated as a CSI.

(3) **Embodiment Items.** Normally limited to items defective or missing from the repair carcass due to cannibalisation, or to modifications that are to be embodied as part of the repair. For defective or missing components it will not normally be possible to specify in the contract details of the components required upfront. Demands will therefore be rendered after examination of the major item concerned and the work package agreed between the contractor and the Project PT. The contract shall be amended to cover the loan of any agreed components. To be treated as a Contract Embodiment Item (CEI).

2. The requirement for GFE must be identified and documented in the TLPM at the earliest possible stage of the CADMID³ cycle and the management of GFE planned throughout the whole process.

GFE MANAGEMENT

Monitoring of GFE Management

3. The DE&S GFE Compliance Framework (<u>Annex A</u>) is to be used as the basis for the monitoring of GFE management within DE&S. This is to be used as the basis for which PTs and environments assess their own processes and can be used to inform any compliance/systems audits conducted by Corporate Governance Teams. The Compliance Framework will form part of the Inventory Plan Assessment and link to the Inventory Audit Pack to provide assurance that the PTs' Inventory plans have been delivered.

GFE Business Model

4. The GFE business model, illustrated at <u>Annex B</u>, stresses that the TLMP is a key medium for bringing together a variety of management information on GFE and for keeping it regularly updated throughout the life of the equipment. Typically, the GFE section of a TLMP is to address the following aspects:

a. Range and quantity of GFE to be used.

b. Costing of GFE items as part of the project's Through Life Cost (TLC) and Cost of Ownership (COO) estimates.

c. Details of any agreements for supply of GFE from third parties.

d. Information on transfer arrangements for any GFE produced as a result of the project, eg for use in the In-Service Support phase.

e. Information on Disposals requirements during the life of the project, particularly when it moves from the manufacture stage into the In-Service Phase.

f. The TLMP is therefore intended to provide a baseline source of data for all GFE to be used in support of a platform or equipment, throughout its life cycle, and should be continuously updated to reflect changing requirements. As such, it is a key source of information for finance officers to construct financial plans incorporating GFE values.

Through Life Engineering Management

5. Where engineering records need to be maintained on a Through Life Engineering Management System (TLEMS), such as JAMES or LITS, as part of a loaned equipment's TLMP, this requirement must be a condition of the loan agreement.

Contracts

6. All new Contracts that include an element of Loan materiel shall specify DEFCON 611, <u>DEFCON 694</u> and DEFSTAN 05-99 within them. For extant contracts which currently do not specify DEFCON 694, then at each point of review or future amendment

³ Concept, Assessment, Demonstration, Manufacture, In-Service and Disposal phases of the Defence Acquisition process. JSP886 Volume 4 Part 4: GFE

Version 1.7 dated 04 Feb 14

consideration is to be given to including DEFCON 694. Where the decision is taken not to include DEFCON 694 then the reasons for this decision are to be fully recorded and maintained as part of an audit pack together with the compliance framework. DEFCON 694 requires the Contractor to submit quarterly reports, unless otherwise specified, of all MOD owned equipment holdings, including transactional data, to the AAC. Contracts should specify the following address as the reporting point:

DBS Finance ADMT – Assets in Industry 1 4th Floor, Piccadilly Gate, Store Street, Manchester M1 2WD

- 7. PT Commercial staff are to:
 - a. Ensure that the contract details the scale of GFE authorised for loan.
 - b. Record changes to the scale in quantity on loan in a contract amendment.
 - c. Record changes in the loan period in a contract amendment.
 - d. Review the GFE requirements and holdings when:
 - (1) The contract is closed.
 - (2) The contract is cancelled.
 - (3) The contract is renewed.

e. Include DEFCON 23 in the contract where the contract allows for JTTE being produced by the Contractor at MOD expense.

AUTHORITY FOR MAKING GFE LOANS

8. When issuing GFE the Project PT is to:

a. Have a contract, listing the GFE items and any associated responsibilities, as the authority for its loan.

b. Have an audit trail to identify the need for a Loan from concept, through issue to final return.

c. Ensure that GFE is issued to, or transacted through an appropriate body.

d. Ensure that GFE is subjected to robust management thus ensuring it is correctly accounted for in both materiel and financial terms.

e. Ensure that GFE is used for the purpose it was issued in a way that ensures relevant and accurate Management Information is available pertaining to its use and status. The asset is only to be used on the specified MOD contract unless agreed on a case by case basis with the Project Team PT responsible for the 'on loan to' contract.

f. Ensure that GFE is returned or disposed of quickly and appropriately when its purpose of use has ended.

g. Ensure that GFE does not include items that are easily obtained in the commercial sector.

CONSIDERATIONS

9. The following points must be borne in mind when loaning stores:

a. Items must not be lent for indefinite periods. Loans must be authorised for whatever is the minimum period needed by the Contractor and progression of the loan will be at the end of the loan period or every 3 years (whichever is the sooner).

b. The PT has discretionary powers to hasten/monitor at more frequent intervals if the type of item or the nature of the Contract dictates, ie Where an item is in short supply or where the work has been completed within the contractual period.

c. The appropriate loan forms must be raised whenever a loan transfers to a new Contract or an extension takes it more than 30 days beyond the original return date.

d. Loans are not to be extended on the basis that a new Contract will be let in due course. Items are to be returned and re-issued on placement of a new contract.

Urgent Service Demands

10. Where GFE is required to satisfy an urgent Service demand the PT, following confirmation that the Contractor physically holds the stock, will arrange for the immediate despatch to the demanding Service, however, see paras 17 – 19 Potential Risks. The Contractor should raise MOD Form 650 to cover the despatch, forwarding a copy to the AAC endorsed "Record only Ex GFE Contract". The PT Loan record and the Public Stores Account (PSA) are to be cleared using the MOD Form 650 as the authority. Additionally, the PT is to ensure that any dues-in to stockholders are amended accordingly.

Self to Self and Contractor to Contractor

11. The supply of items direct from supplier to the contractor, either as a specific contract or as a Diversion Order from an existing contract is GFE. The Project PT is responsible for ensuring that:

a. These items are registered and accounted for as GFE, both by the Defence Contractor and within the PTs' Loan register.

b. Any dues-in to stockholders are amended accordingly.

Request by Contractor for change of use of GFE

12. The contractor may request a change of use for the GFE other than initially authorised, such as for non-MOD contract work. Loans not in support of a MOD contract should be discouraged in favour of sale on repayment terms, where surplus stocks exist. If sale on repayment terms is not appropriate, and the PT approves the request for change of use, then terms should be agreed on pre/repayment loan basis. On receipt of approval the Contractor and PT must ensure that the relevant transactions are recorded for 'record only' purposes to maintain the Loan Account and must advise the AAC for audit purposes.

13. If a Contractor requests a loan extension or wishes to retain an item in support of a new Contract the Project PT must confirm the validity of the request and raise new loan documentation. This should then be processed as a new application for a Loan.

Security

14. If it is proposed to authorise a loan of any materiel which might have security implications, prior approval must be obtained from the appropriate security branch or, in the case of loans to outside bodies where export is involved, from the Defence Export Services Organisation. Any equipment loaned which was originally purchased from USA sources may be subject to International Traffic in Arms Regulations (ITAR), and Authorising Officers are to seek appropriate advice from the PT and, if necessary UKDPO specialists. As UK MOD has direct responsibility to ensure that full visibility of ITAR items is maintained at all times, any loans are to be issued and tracked by Serial Number.

Special to Contents Containers

15. Special to contents containers are to remain with the assembly throughout the loan and are to be returned, and are not therefore to be charged at the outset.

RISK AND OPPORTUNITIES

16. The supply of GFE to Contractors is a potential risk and opportunity to the MOD. The Project PT is to evaluate the risk and develop appropriate mitigation strategies.

Potential Risks

17. Failure of the MOD to provide, or to provide on time, the contracted GFE may allow a Contractor to sue the MOD for non-compliance with the contract. PTs are to develop strategies to mitigate the risk if the MOD cannot supply the GFE.

18. The MOD may be liable to supply replacement GFE if the original items fail or become obsolescent or obsolete.

19. MOD may be unable to enforce other contract conditions because the contractor may claim that his non-compliance is a result of the non-supply of GFE.

Potential opportunities

20. Allows the use of standardised Defence items throughout the Defence equipment fleet.

21. It allows Contractors to obtain Defence items that may not be readily available in the commercial sector or where there is no current production. This should allow the project to progress more quickly.

22. GFE normally represents a small financial investment compared to the overall project and as such, it allows Contractors access to common Defence items that could be difficult to source. The PT must ensure that the MOD commitment to supply GFE does not provide Contractors with justification not to fulfil contractual obligations.

IDENTIFICATION

23. All GFE is to be readily and uniquely identifiable to allow Contractors to account for the materiel on a Public Stores Account (PSA) in accordance with DEFSTAN 05-99: Managing Government Furnished Assets in Industry. Acceptable MOD references are:

a. **Assets.** The unique identifier, for example Equipment Registration Mark (ERM) is used to manage the item on the appropriate MOD Asset Management system.

b. **Base Inventory System (BIS)**⁴ **Managed Items.** The NATO Stock Number (NSN) by which the item is managed on the BIS. The principles for Codification are contained in <u>JSP 886 Volume 2 Part 4: NATO Codification in the United Kingdom</u>.

c. **Non-Codified Items.** Certain items such as Special Jigs, Tooling and Test Equipment (JTTE) and Contractor Repair Support Procedures (CRSP) stock may not be codified and are usually managed by their Manufacturer's Part Number (MPN). There is no requirement for these items to be codified unless they are to enter the Joint Support Chain (JSC).

REGISTRATION AND MONITORING

Loan Register

24. The PT is to retain a Loan Register, which can be manual or IT based; a GFE Loan Tool has been developed within the Air Environment, which provides the basic functionality of a Loan Register – contact DES IMOC SCM SCO MatAcctg2 for further information. On receipt of the GFE Request the PT is to allocate a Loan Reference Number to each approved Loan request, raise an individual Loan File for each Loan, and record the following details in the Loan Register:

- a. Loan Serial Number.
- b. Loan Request Date.
- c. Contractor/UIN.
- d. Contract Number.
- e. Loan Expiry Date.
- f. NSN.
- g. Quantity.
- h. Loan Confirmation from Contractor accepting terms and conditions for loan.
- i. Hasten Date.
- j. Additional Remarks.

⁴ BIS includes CRISP, SS3 and SCCS. JSP886 Volume 4 Part 4: GFE Version 1.7 dated 04 Feb 14

Monitoring

25. Correct monitoring and hastening of Loans is essential to the efficient management of GFE. Outstanding Loans are to be hastened one month prior to expiry and thereafter be hastened on a 6 weekly basis.

26. The following actions are to be taken by the Project PT:

a. At 30 days before the loan expiry date the Project PT is to establish whether return action or an extension to the loan is applicable, informing the Supplier PT for CSI Loans.

b. If return is appropriate but the item has not been received by the due date the Contractor is to be hastened by letter.

c. If at 30 days after the loan expiry date no response has been received, the Project PT Finance Officer, (Supplier PT Finance Officer for CSI Loans), is to be requested to initiate billing action (Form DAB1); this may be in the form of an hire charge and, or selling the asset on Repayment Sale Terms.

d. No action is to be taken to clear the Supply System/Manual System Loan Account until either notification is received from DBS Finance Invoicing & Revenue that stores have been paid for by the Contractor or Stores are returned to the MOD.

e. If items are returned from loan after the expiry date the PT Finance Officer should be advised of the return in order that the Form DAB1 raised as described above can be rescinded.

Reconciliation

27. Reconciliation of GFE holdings at Contractors is important. Project Teams are required to reconcile the contractors holding to their own internal loan register. Loss of GFE may affect the Contractor's ability to discharge his contractual commitments. Discrepancies are to be investigated immediately and may require loss action by submitting a MOD Form 650A (other than losses identified during the Annual Stocktake, when Form PE (SA) F749 should be used) to the DBS Finance ADMT – Assets in Industry team. Slippage to original agreed return dates should not be routinely accepted and the relevant monthly charges should normally be applied.

Damaged, Scrapped or Lost Assets

28. Recovery action is to be taken by the Project PT in respect of GFE items that are lost, damaged or scrapped in circumstances where the Contractor is liable for the loss; The Project PT is responsible for establishing liability and agreeing with the Contractor whether the recovery action will be in the form of a replacement asset or a cash recovery on a full cost basis. Additionally, the Project PT is responsible for ensuring that the appropriate action is taken to amend / update the loan account record. The DBS Finance ADMT – Assets in Industry team will initiate the action using the procedure outlined in Annex C.

29. Where a PT receives a MOD Form 650A direct from a Contractor where a contractor liable loss is being reported, the PT should forward a copy of the Form 650A to the DBS Finance ADMT – Assets in Industry team. If recovery is not complete within six months of the date of discovery a report should be made to Corporate Financial Accounting Team JSP886 Volume 4 Part 4: GFE Version 1.7 dated 04 Feb 14

(CFAT). In the event that full recovery costs are not forthcoming or not pursued by the PT the loss is to be reported by the PT as a Claim Abandoned, see JSP 472: Financial Accounting and Reporting Manual. GFE condemned by the appropriate Quality Assurance authority as damaged or defective, but where liability does not rest with the Contractor, are to be written off as a stores loss in accordance with procedures laid down in JSP 886 Volume 4 Part 6: Losses.

RETURN FROM LOAN

30. On contract completion or termination the contractor is to provide the Project PT with a schedule of surpluses and seek return instructions for GFE, in accordance with <u>DEFCON 601</u> or <u>DEFCON 611</u>. Additionally, the contractor is to update the 'Disposal Indicator' field on their DEFCON 694 return to highlight all surplus assets. Where GFE is held under another authorising document the contractor is to seek return instructions in a similar manner. The disposal process for GFE declared as obsolete or surplus on the contractors' DEFCON 694 return and for where the PT is unknown is detailed at Annex D.

31. If the items are required to be returned to the MOD the Project PT is ensure that the Contractor complies with the packaging and labelling requirements. Where Contract Work Item stores are due to be returned under a different stock number to that which they were originally issued under, the PT is to ensure Supply System records are set up correctly to both accept the receipt and clear the Loan Account. Returns are to be made as follows:

a. **All Loans except CWI.** Loans are to be returned using MOD Form 650 quoting a recognisable reference to the loan (Contract and Loan No). Items lost or scrapped on site must be reported on MOD Form 650A also quoting a recognisable reference to the loan (Contract and Loan No). Returns from CSI loans where charges are involved are to be reported to the PT Inventory Manager and PT Finance Officer with the date of return in order for them to terminate loan charges on the correct date. Items returned from loan are to be conditioned to confirm that they have been returned "in an unchanged condition, and contractor liability can be established then loss recovery action should be taken against the Contractor, with DBS Finance ADMT – Assets in Industry team being notified of details.

b. **CWI Loans.** Contract Work Items (CWI) are to be returned using:

(1) MOD Form 640 for serviceable returns, when payment is involved.

(2) MOD Form 650 where items are returned as issued, free of charge repairs or are conditioned Beyond Repair (BR).

(3) MOD Form 650A, when the items are deemed to be BR and authority is given to scrap on site, disposal being negotiated through the Defence Quality Assurance Field Force and Disposal Services Authority (DSA) to the best advantage of the MOD, informing the PT accordingly.

32. If the Project PT, after consultation with the Supplier PT, decides that the item should be offered for disposal, the Project PT is to advise the contractor of the action to be taken. Guidance is available from the Disposal Services Authority (DSA) on the disposal and sale of surplus materiel and equipment. All Disposal activity must be co-ordinated through DSA in accordance with JSP 886 Volume 2 Part 404 and the DE&S Customer Supplier Agreement.

ORPHANED ASSETS

33. DBS Finance ADMT – Assets in Industry team shall instigate investigation for cases where neither the Project PT nor the Supplier PT can be established for an asset, from the data supplied by a Contractor. Where the investigation, fails to confirm ownership of these assets and due diligence has taken place to discover whether the assets are still required, and neither owner nor requirement can be found, they are to be treated as orphaned surplus assets. Dir JSC has the authority to dispose of these assets. The actions that DBS Finance ADMT – Assets in Industry team are to take prior to forwarding the details to DES IMOC SCM-SCO-STP-OpsMgr is detailed at Annex D.

ANNEX A TO CHAPTER 3: DE&S GOVERNMENT FURNISHED EQUIPMENT COMPLIANCE FRAMEWORK

Introduced at Paragraph 3

CONSIDERATION	YES/NO	EVIDENCE
Do you maintain and can you produce on request a complete list of all Government Furnished Equipment (GFE) held in industry, including items held following transfer from DE&S, in a format suitable for inspection by the NAO or internal audit authority? Data should include: a. Contract Number. b. Name of Contractor. c. Loan Scheme/Type. d. NSN (mandatory for codified items) or Part Number (OEM). e. Quantity. f. Asset owner (PT Desk level). g. Basic Price (VAT excl). h. Stock Category (Fixed Asset / Capital Spare / Consumable).		
Are staffs involved in GFE management aware of and follow the relevant policy and procedures in <u>JSP 886</u> and local regulations?		
Is all GFE loaned in accordance with the relevant policy and procedures particularly when decisions are being made to use GFE?		
Is contract cover always in place, and is all GFE itemised in the contract, before loan items are delivered to contractors?		
Where contract conditions apply, do you obtain GFE stockholding reports direct from contractors?		
Is GFE verified against owner's listings and reconciled with the Public Store Account (PSA) by the owner or through the Asset Accounting Centre (AAC)?		
Is GFE validated as having been used for the purpose intended?		
Do you maintain a register of Contract Work Arising (CWA) –Item / sub-assemblies removed from the Contract Work Item (CWI)?		
Is codified GFE valued using single Service price files? (Non- codified GFE should be valued by contract (purchase) price with date of price stated)?		

Is all GFE values (consumed or held) accurately accounted for.	
Is consumption of GFE reflected in Operating Cost statements.	
Is new authorisation and issue requisition documentation raised where a Contract Support Item (CSI), provided to support work on the Contract Work Item (CWI), extension is required?	
Are procedures in place to monitor and hasten the return of GFE?	
Are <u>DEFCON 23</u> items (Special Jigs, Tooling and Test Equipment) reviewed by the PT prior to disposal or before transfer to <u>DEFCON 611</u> by the contractor?	
Are you aware of the dispensations given by the AAC in respect of individual contractor Public Store Accounts?	
Where follow-up actions are specified in AAC Audit Reports are these actioned where they relate to the PT?	
Is a claims process (including loss recovery) in place, in accordance with <u>JSP 368: MOD Guide to Repayment</u> ?	
Do you have a contract closure procedure in place that includes identification of GFE for return to depot, disposal, or transfer to new contract?	
Where contract conditions apply, is all GFE returned from loan in accordance with those conditions, <u>JSP 886</u> and local regulations?	

ANNEX B TO CHAPTER 3: GFE BUSINESS MODEL

po is st of re C	ootentially be GFE ssued at this stage, e.g. issue of GFE from esearch projects.	what, when, where, why, how and who of GFE to be provided,	On basis of agreed approach, first estimates of GFE element costs for the Through Life Management Plan (TLMP). Information to support stewardship and RAB in respect of GFE items	requirements for use of GFE owned by other PTs.	In assessing the what, when, where, why, how and who of GFE to be provided (especially for Assessment phase and disposal), consider the following objectives: Achieving Value for Money (VFM). Maintaining physical control.
			already provided.		Generating RAB compliant accounting data.
R is Is se te A de	Return of items ssued in Concept ohase. ssue/return of in- service and echnical demonstrator tems.	as agreed in Concept and Assessment phases. Agree what,	Further development of the GFE cost elements of the TLMP. Information to support stewardship and RAB in respect of GFE items already provided	concept phase.	As above, with the focus on the D, M and I stages, ensuring that: Range and quantity of items; Terms of issue; Special stewardship requirements; Limitations on use; Accounting requirements; Disposal arrangements; Are all considered and addressed in draft specification and contractual documentation.
ai in W D to M I	and receipts ncluding details of vhere, from and o.	usage Maintain GFE information on database and agree periodically Review ownership e.g. should GFE be sold to contractor?	held (value and life) Price validation For Maintenance or Enhancements?	Need for Internal Business Agreement (IBA) if equipment is being shared Ensure ownership of equipment is clearly defined Global visibility of assets is needed to highlight opportunities for sharing	Agree the GFE schedules in advance and ensure these are maintained Comprehensive accounting Periodic review of TLMP and WLC plan

SE	ACTIVITY	INTERACTIONS PT /	MANAGEMENT INFORMATION	OTHER PTs	PLANNING AND MANAGEMENT OF GFE
PHASE		CONTRACTOR			
D / T	contractors Transfers to other contracts with same contractor Transfer to Assets Declared for Disposal Account Write down of	highlights that they no longer need equipment. May suggest alternative use; say to another PT. PT decides action PT may request contractor to dispose			Disposal should have been planned for in the TLMP. Disposal plans should be incorporated into the contract. Processes and mechanisms need to be timely Comparison with WLC and TLMP

Notes:

8.

1. CADMID/T – Represents the equipment and services acquisition lifecycle taken from the initial letters of its six phases - Concept, Assessment, Demonstration, Manufacture, In-Service, Disposal/Termination. For equipment it ends with D for Disposal and for Services T for Termination.

2. The model relates to the process, as it needs to operate on new projects. It is difficult to apply retrospectively.

3. There is provision to authorise 'scrap on site' as a means of disposal, where items have no other value. Advice should be sought from relevant disposal contact points.

4. The model matches the activities, interactions between PT and contractor, etc with the most likely phase of the CADMID process. However, it should be used flexibly to allow some movement between the boxes. An example is that return of GFE is often likely to be needed in all phases (not just in the "Disposal" phase at the end of the CADMID process). This is especially true of items that should have been embodied into the equipment during manufacture but turn out not to be needed, for example too many were issued.
5. The model highlights the information needed for accounting without going into the different accounting

treatments applicable within the different CADMID phases. Guidance on financial accounting treatments is included in JSP472: Financial Accounting and Reporting Manual.

6. Each PT is to nominate a focal point for each project using GFE such as the Integrated Logistic Support Manager (ILSM).

7. Each activity should be accompanied by the information:

- a. What how much?
- b. When under what terms?
- c. From whom to whom?
- d. For how long?
- Underpinning the model is a standard for the information required:
- a. A uniform set of information for use by all stakeholders in the MOD and industry.

b. The information requirement to be underpinned by a revised DEFSTANs and associated DEFCONs.

c. A standard format and content to cover all types of GFE (Issued Property and <u>DEFCON 23</u>). The ideal periodicity for collecting this information is quarterly.

9. The content should typically include:

- a. Description; Contract Number; Part Number; NATO Stock Number (NSN), Project Code.
- b. Owner.
 - c. Quantity information Opening Balance / Transactions / Closing Balance.
 - d. Price.
 - e. Fixed Asset or Stock Categorisation.
 - f. Terms of Issue.
 - g. Date of issue; planned return date.
 - h. Location stored.

ANNEX C TO CHAPTER 3: ACTION OF GFE LOSS RECOVERY

Introduction

1. Losses of GFE for which the Contractor is liable are either to be replaced by the Contractor, if still required, or costs recovered on a "full-cost" basis. Losses are notified to stockowners by DBS Finance ADMT – Assets in Industry forwarding the Contractor raised MOD Form 650A or PE (SA) 749. DBS Finance ADMT – Assets in Industry will forward the loss documentation direct to the Project PT (Supplier PT for CSI Loans where codified) that is responsible for the loan. Where ownership of the contractor. The loss recovery process is shown at Appendix 1. The key steps in the process are covered below.

Stage 1: Registration

2. Process 1.1 - The Contractor on identification of a stocktaking discrepancy will raise a PE(SA) Form 749 to report the loss. For all other losses, the loss will be reported using a MOD Form 650A.

3. Process 1.2 – Submission of the MOD Form 650A or PE(SA) Form 749 to DBS Finance ADMT – Assets in Industry will be the Contractors' authority to adjust their PSA.

4. Process 1.3 – DBS Finance ADMT – Assets in Industry will match the received PE(SA) Form 749's to the Contractors' 'Annual Certificate (AAC32) for the Accounting & Control of Government Furnished Equipment'.

5. Process 1.4 – Missing PE(SA) Form 749's are to be investigated by the Contractor and resubmitted to DBS Finance ADMT – Assets in Industry clearly marked as a 'Duplicate Copy'.

6. Process 1.5 - Where the PE(SA) Form 749 indicates a surplus discrepancy DBS Finance ADMT – Assets in Industry will inform the PT and DIA-IA4d. Surplus discrepancies should be treated as serious as a loss discrepancy, as they indicate a lack of control within the Contractors' management processes.

7. Process 1.6 - On receipt of loss documentation from the contractor DBS Finance ADMT – Assets in Industry will register the details on the Central Loan Loss Register (CLLR). This Loss Register will be used by DBS Finance ADMT – Assets in Industry to monitor the progress of the recovery action by the appropriate PT and will be the central register for collation of Management Information in connection with GFE Losses and their recovery.

8. Process 1.7 – Valuation of the loss will be calculated from the unit price recorded on the AiIDB at the time the loss is reported. Where the item does not exist on the AiIDB the average line value will be used for accounting purposes. It is the PTs' responsibility to evaluate the replacement cost to be invoiced at step 3.1.

9. Process 1.8 – Where the asset is registered on the AiIDB then ownership and prices will be imported to the CLLR. The Project PT is responsible, except for CSI loan items where the Supplier PT will be responsible, for actioning the GFE loss recovery. Where the Project PT is unknown but the reported loss is codified then the Supplier PT will be responsible.

Stage 2: Ownership, Authorise Write-Off, Replacement

10. Process 2.1 – Where PT ownership is not known or recorded in the AiIDB then the loss will be held against the corporate BLB 6450.

11. Process 2.2 - DBS Finance ADMT – Assets in Industry will raise their local loss reporting proforma and forward to the owning PT along with the MOD Form 650A/PE(SA)Form 749.

12. Process 2.3 – The PT is to open a separate loss file for each set of documents received from the DBS Finance ADMT – Assets in Industry, marking each file with the DBS Finance ADMT – Assets in Industry serial number. The DBS Finance ADMT – Assets in Industry serial number is the primary reference for the loss and is to be used as identification on all documents and correspondence. All reported losses should be investigated by the PT and liability agreed, prior to any recoveries being made. For stocktaking discrepancies reported on PE(SA) Form 749, the Contractor is to be held as responsible for the loss.

13. Process 2.4 & 2.5 – On completion of the investigation and agreement of liability the PT is to inform DBS Finance ADMT – Assets in Industry and authorise the write-off of the value of the loss as recorded on the CLLR from the accounts.

14. Process 2.6, 2.7, 2.8 & 2.9 – Where agreement is reached that the loss recovery will be in the form of a replacement item supplied by the Contractor, then on sourcing the Contractor is to update the PSA and notify the PT that their action is complete. The replacement asset should be entered on the PSA as a new record with a cross reference to the MOD Form 650A or PE(SA) Form 749.

Stage 3: Recovery, Update Loan & Loss Registers

15. Process 3.1, 3.2 & 3.3 – Where recovery by replacement is inappropriate the PT is to invoice the Contractor for the loss on a "full-cost" basis, ie Basic Materiel Price (BMP) plus Departmental Expenses (DE). A request to invoice should be submitted to the DBS Finance Invoicing & Revenue. The web based Invoice Request Input System (IRIS) is the prime method of submitting requests to invoice to the DBS. The paper Form DAB1 will only be accepted in exceptional circumstances or where the Originator does not have access to the RLI. The price of the item is to be calculated:

a. **Codified items.** The recovery charge should be based on the Basic Materiel Price (BMP) plus VAT taken from ISOPS (Integrated Stock Ownership and Pricing System) at time of loss. If in doubt or the authority date is over 5 years old the Supplier PT is responsible for validating the price. The BMP is to be enhanced by the appropriate Fixed and Variable Costs⁵ in accordance with JSP 368: The MOD Guide To Repayment. If the Project PT has declared the GFE as surplus or scrap before discovery of the loss, then the disposal value (either known or estimated) should be used in place of the BMP.

b. **Non-codified items.** The recovery charge is as for codified items however the Project PT is responsible for determining the BMP.

⁵ The PT is responsible for calculating the Departmental Expenses (DE). The DE rates published for Repayment Sales are not applicable for GFE Losses and must not be used. JSP886 Volume 4 Part 4: GFE

Version 1.7 dated 04 Feb 14

16. The PT will receive recoveries made in respect of the losses. All management information is available on a self-service basis from Oracle Discoverer. If you are unable to access Oracle Discoverer, your TLB focal point will either provide you with the management information you require or details of who to contact.

17. Process 3.4 - In the event of recovery of costs is not forthcoming or not pursued, the Project PT (Supplier PT for CSI Loans) is responsible for actioning the loss as a Claim Abandoned in accordance with procedures as laid down in <u>JSP 886 Volume 4 Part 6:</u> <u>Losses</u>.

18. Process 3.5, 3.6 & 3.7 - Following recovery of the loss the PT is to notify DBS Finance ADMT – Assets in Industry of the action taken and the value recovered in order for DBS Finance ADMT – Assets in Industry to update the Central Loan Loss Register. The PT is to also ensure that their internal loan registers are updated and any outstanding Dues-In on the BIS is cleared. All documents relating to the loss are to be placed in the loss file.

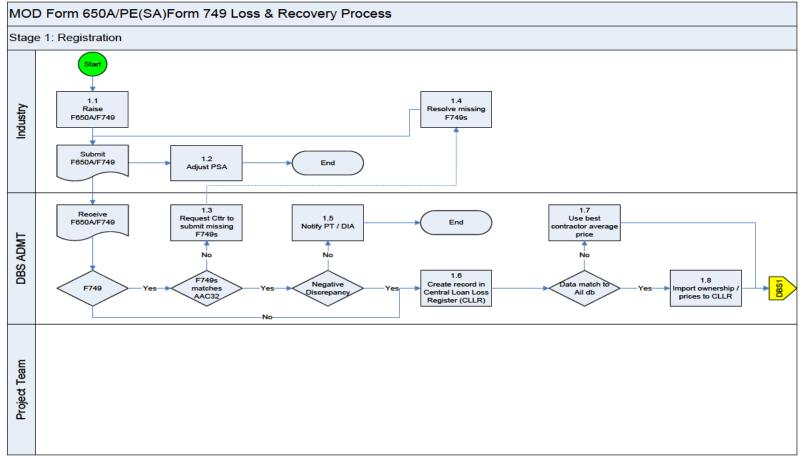
Stage 4: Reporting & Accounting

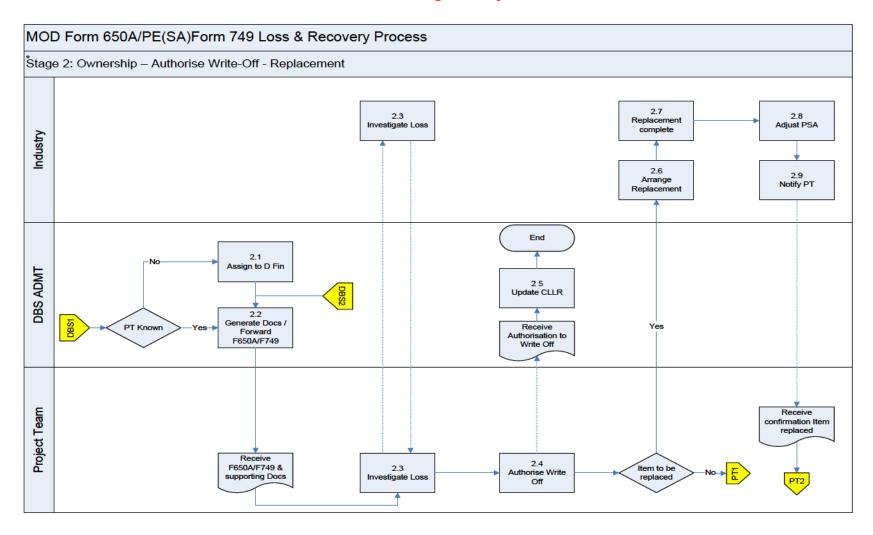
19. Process 4.1 - DBS Finance ADMT – Assets in Industry will forward details of all outstanding losses to the responsible PT on a quarterly basis. The loss will not be cleared until DBS Finance ADMT – Assets in Industry has received confirmation from the PT that full cost recovery has been accomplished or the loss has been treated as a 'Claim Abandoned' and details have been recorded in the PT Loss Register.

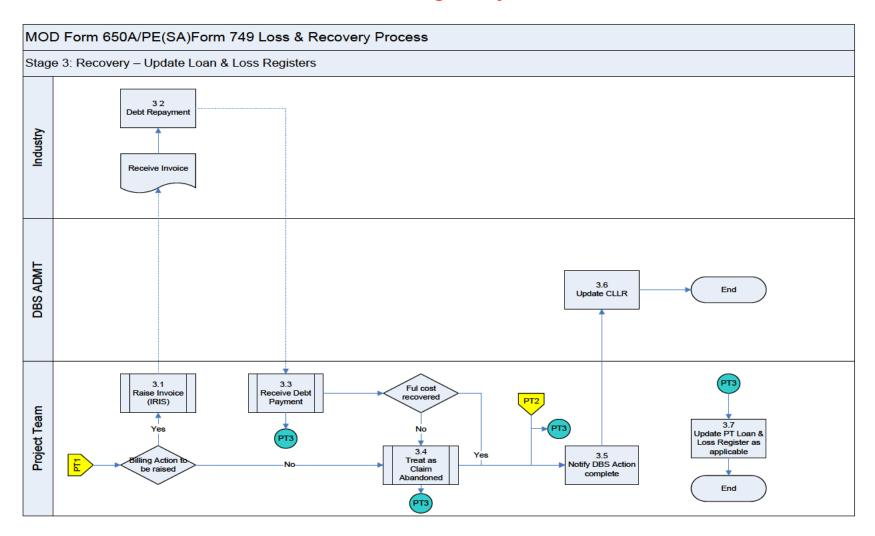
20. Process 4.2, 4.3 & 4.4 - In line with the quarterly reports DBS Finance ADMT – Assets in Industry will raise a journal for the Gross value of the reported losses and forward to DE&S Fin FA for posting. DE&S Fin FA will reverse the previous quarters posting.

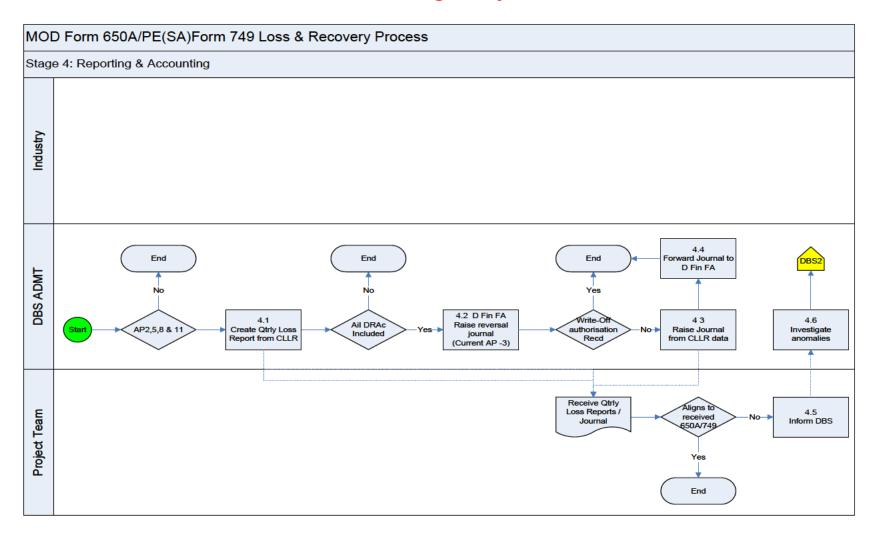
21. Process 4.5 & 4.6 – The PT on receipt of the quarterly loss report are to cross match the entries to received MOD Form 650A's and PE(SA) Form 749. Any discrepancies are to be reported to DBS Finance ADMT – Assets in Industry for investigation.

APPENDIX 1: LOSS RECOVERY PROCESS









ANNEX D TO CHAPTER 3: GFE DISPOSAL PROCESS

INTRODUCTION

1. Prior to and at contract completion the Contractor can declare an item surplus and seek disposal instructions iaw DEFCON 611; where the contract does not specify any disposal instructions, the PT is to provide instructions within two months of the request. Additionally, the Contractor is to indicate the disposal status on their DEFCON 694 return. Where the disposal indicator is extant on consecutive returns or ownership under the normal GFE processing rules cannot be established and the asset has been declared as orphaned, DBS Finance ADMT – Assets in Industry are to follow 'The Disposal Process' shown at Appendix 1. The key stages in the process are covered below.

Stage 1: DEFCON 694 Disposal Indicator Code Action

2. Process 1.1 – Where the item is surplus to requirement the PT is to provide the Contractor with disposal instructions in a timely manner; DEFCON 611 specifies that disposal instructions will be given within two months of the Contractors' written request to do so. All disposal activity must be co-ordinated through DSA in accordance with JSP 886 Volume 2 Part 404 and the DE&S Customer Supplier Agreement.

3. Process 1.2 – Where an item is to be returned to MOD Depot the PT should ensure that a Due-In is set up to enable the receipting of the item iaw the 'Standard Store Procedures'.

4. Process 1.3 - Where the Contractor has provided a 'Disposal Indicator' but the AiIDB processing has been unable to assign ownership under the standard GFE ownership rules, DBS Finance ADMT – Assets in Industry will manually overwrite the system where either the Project PT or Supplier PT can be identified from the contractors' data or from matching the Part No. to NSN on ISIS.

Stage 2: Contractor Investigation

5. Process 2.1 &2,2 – Where identification of ownership has not been successful at the previous stages DBS Finance ADMT – Assets in Industry are to contact the Contractor to obtain further information to aid identification of ownership and to enable completion of the DSA Declaration Form in respect of the mandatory fields such as, Health & Safety, Radioactive, Hazardous or Environmental or other implications. If the Contractor is unable to provide further information to identify the PT owner, DBS Finance ADMT – Assets in Industry will forward the available data to all OCs focal points and PTs with an interest in the Contractor from the data available from AiIDB. The OCs and PTs will have a fourweek period to accept ownership otherwise details will be forwarded to DE&S IMOC SCM-SCO-STP-OpsMgr for disposal action.

Stage 3: Orphaned Asset

6. Process 3.1, 3.2 & 3.3 – For assets assigned to BLB 6450, DBS Finance ADMT – Assets in Industry are to contact the Contractor to determine the MOD contract that the asset is held against and whether they have further MOD use for the asset. In the event that the Contractor is unable to provide details of the contract or PT the asset is being used for then DBS Finance ADMT – Assets in Industry will declare the item as surplus, updating the AiIDb with Disposal Indicator Code '5', and proceed with the disposal in line with this GFE disposal process.

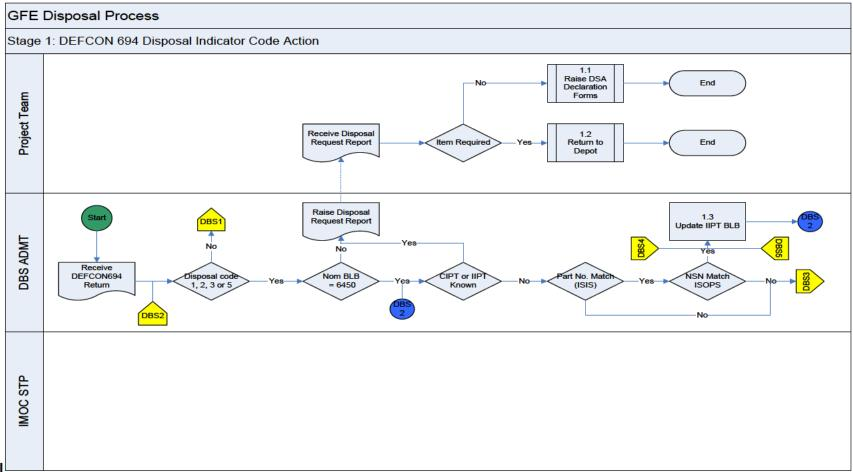
7. Process 3.4 – Where the contractor has provided further information and has indicated that the asset is still required, the AiIDB is to be updated with the NSN and or Contract No. in order that PT ownership is assigned at the next quarterly run.

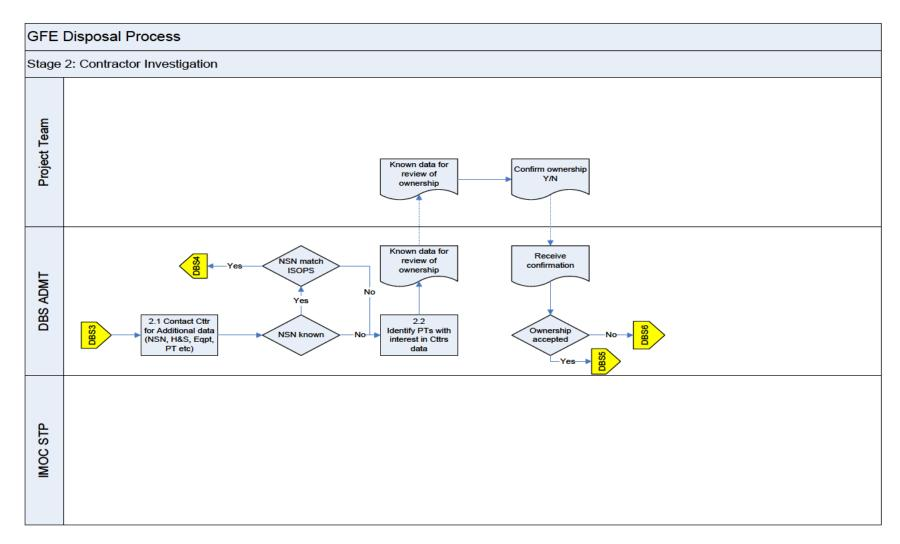
Stage 4: IMOC STP-OpsMgr Disposal Declaration

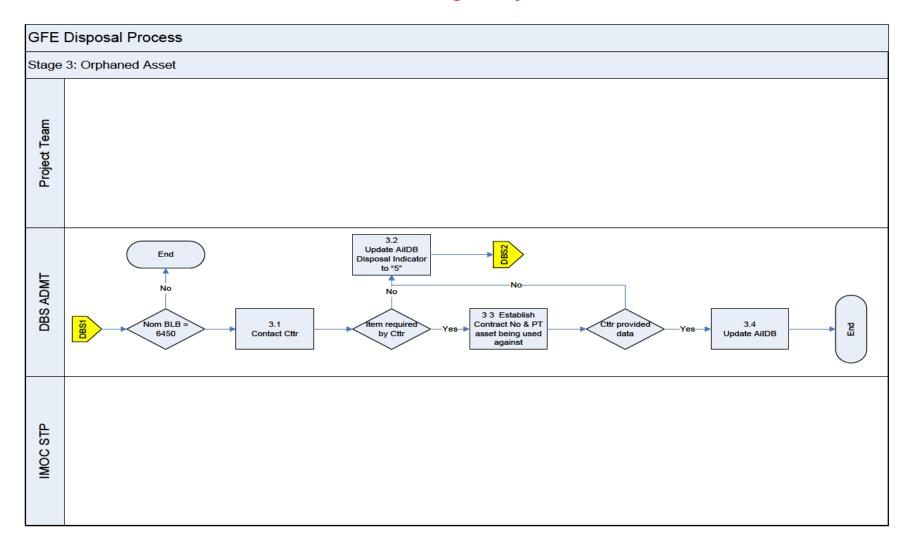
8. Process 4.1 - DBS Finance ADMT – Assets in Industry are to provide details of those assets where the PT ownership can not be established at Stages 2 or 3 to DES IMOC SCM-SCO-STP-OpsMgr through IMOC SCM SCO MatAcctg2.

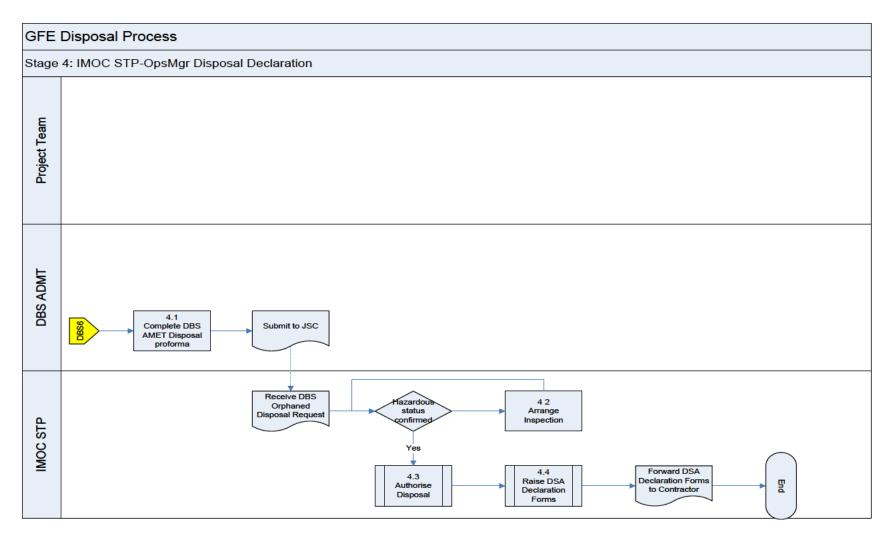
9. Process 4.2, 4.3 &4.4 – IMOC STP-OpsMgr is to process the disposal iaw JSP 886, Vol 2, Part 404. Where DBS Finance ADMT – Assets in Industry have been unable to provide the mandatory requirements to complete the DSA Declaration Form, IMOC STP-OpsMgr will be responsible for completion of this data.

APPENDIX 2: DISPOSAL PROCESS









CHAPTER 4: PROCEDURES

ISSUES OF GFE

1. Issues of GFE on loan to Contractors are to be dealt with as follows:

a. **Materiel Supplied via CRISP.** Procedures for the issue of GFE items to Contractors from the CRISP BIS are contained in Supply Chain Management Instruction (SCMI) 12.1 – Loan Account Procedures and Management and Chapter 22 of the <u>CRISP User Manual</u>.

b. **Materiel Supplied via SS3.** Procedures for the issue of GFE items to Contractors from the SS3 BIS are contained in Stores System User Guides and Stores System Basic Procedures contained on the TROVE Documentation Web.

c. **Materiel Supplied via SCCS.** Procedures for the issue of GFE items to Contractors from the SCCS BIS are contained in the RAF Supply Chain Management System, SCCS User Guide

d. **Material Supplied via MJDI.** Units are to action the issue of GFE in 2 distinct ways:

(1) **Return Expected.** Items issued to a contractor for repair or modification under a MOD contract or instruction and which, after repair, are expected to be returned direct to the Issuing Unit are to be processed on MJDI as an External Loan using the procedures contained with the MJDI User Guide. The GFE loan is to be monitored by the use of MJDI to ensure that the materiel is returned within the agreed timescales.

(2) **Return not Expected.** Items issued to a contractor for repair or modification under a MOD contract or instruction which are not expected to be returned direct to the issuing Unit are to be dealt with in accordance with JSP 886 Volume 3 Part 8: Returns and the MJDI User Guide. The Project PT is to monitor the GFE loan to ensure that the materiel is returned within the agreed timescales.

CONTRACTOR MANAGEMENT OF GOVERNMENT FURNISHED EQUIPMENT

2. The requirements for the management of GFE by contractors are contained in DEFSTAN 05-99

DEFENCE INTERNAL AUDIT - AUDIT REQUIREMENTS

3. The DIA Audit Requirements are contained In DEFSTAN 05-99.

VALIDATION OF ASSETS IN INDUSTRY PRIME DATA

4. Project Teams are required to validate / reconcile the contractor data, as provided by the DBS Finance ADMT – Assets in Industry, to their internal loan register. Any discrepancies identified between the contractors data and the PTs' internal loan register should be resolved with the contractor, keeping DBS Finance ADMT – Assets in Industry informed of issues and actions taken.

Note: The number of lines to be validated may be significant for some Project Teams and the effort expended in verifying the accuracy of those lines with a low value may prove nugatory. Therefore, the materiality threshold to be applied to this exercise will be published through a DE&S Financial Accounting – Accounting Policy Instruction.

LOAN CHARGES

5. Where the loan is subject to Repayment, Prepayment terms or is overdue from the agreed loan period, monthly loan charges are to be applied. An acceptable approach to calculating the monthly charges can be based on the following calculation:

(BMP x (Period of Loan [in months] / Life of Asset [in months]) x DE) / Period of Loan [in months]

The Department Expenses (DE) is to be calculated from the appropriate Fixed and Variable Costs in accordance with JSP 368: MOD Guide to Repayment. The Loan Charge is also to include VAT.